


H-Series

Turboprop engine family





The ideal power for turboprop aircraft

GE's H-Series is a family of turboprop engines offering a customized range of ratings and performance for commuters, private aircraft as well as aerobatic trainers. From skydiving to medical support and cargo transport, the engine thrives in rugged conditions that require mission readiness, short takeoffs, weight variability and safe operation: in the hottest deserts, over the highest peaks and across the most remote archipelagos, H-Series is renowned for its reliability. Its standard configuration allows a

seamless, low-investment integration into a variety of airframe types. The H-Series is a two-shaft, reverse flow engine with a free turbine. The engine has an axial compressor and compressor turbine featuring 3D geometry design. Fuel is distributed to the chamber via the slinger ring combustor architecture, which simplifies maintenance and eliminates the need for recurrent fuel nozzle inspections. The propulsion section is powered by a single-stage turbine driving a two-stage planetary gearbox.

A jet-like experience

GE's H-Series engine is available with first-in-class Electronic Engine and Propeller Control (EEPC). The EEPC system, featuring fully integrated engine and propeller operations, provides safer operation and reduces pilot's workload by simplifying engine operation with a single lever power control that enhances engine operability.

The Aerobatic version of GE's H-Series engine is also equipped with a unique multi attitude lubrification system, designed to enable flight with zero gravity and strengthened structure for demanding aerobatic maneuvers.



Engine features

- 20+ million fight hours
- Low maintenance with no hot section inspection and no fuel nozzles
- Reliable performance in harsh environments
- Optimized aerodesign and features for reduced SFC
- Modern, proven GE materials for longer life

Optional services

- Prepaid Maintenance Program available
- Remote diagnostics and special mission accessories including Vibration Monitoring System (for all Aerobatic models)

Specifications (sea level, standard day)	
Thermodynamic power (THP)	1040
Propeller speed (RPM)	2080 or 1950
Propeller rotation	CW from rear
Maximum operating envelope (depending on installation)	Up to 32 000 ft
Basic TBO interval	Up to 4000 hours
HSI interval/fuel nozzle inspection	None
Control system	Hydro mechanical fuel control or Electronic Engine and Propeller Control
Fuel	Jet A, Jet A1
Weight (basic dry mass)	177 kg (390 lb)
Dimensions (I, w, h)	1670 mm (66"), 560 mm (22"), 580 mm (23")



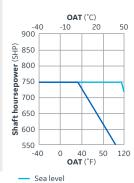


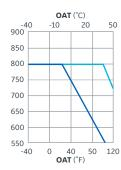
Engine models

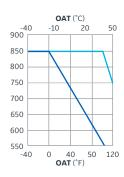
H75 550 or 750 SHP

H80 800 SHP

H85 850 SHP







- 10,000 ft

© 2021 GE – All rights reserved.

GE Aviation reserves the right to make changes in specifications and features shown herein, or discontinue the product described at any time without notice or obligation. Contact your GE Aviation representative for the most current information.

The GE wordmark, and the GE Monogram are trademarks of GE.